

9WOOD, INC. ACOUSTICAL PERFORMANCE TEST REPORT

SCOPE OF WORK

ASTM C423 SOUND ABSORPTION TESTING ON 1000 SERIES SKU 1113-6 CROSS PIECE WOOD GRILLES WITH FIBERGLASS DUCT LINER

REPORT NUMBER H5145.04-303-11 R0

TEST DATES 10/06/17 - 10/11/17

ISSUE DATE

11/06/17

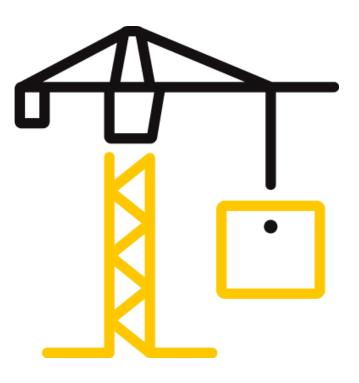
RECORD RETENTION END DATE 10/18/21

PAGES

12

DOCUMENT CONTROL NUMBER

ATI 00270 (07/24/17) RT-R-AMER-Test-2755 © 2017 INTERTEK





Telephone: 949-460-9600 Facsimile: 717-764-4129 www.intertek.com/building

TEST REPORT FOR 9WOOD, INC.

Report No.: H5145.04-303-11 R0 Date: 11/06/17

REPORT ISSUED TO

9WOOD, INC. 999 South A Street Springfield, Oregon 97477

SECTION 1

SCOPE

Intertek Building & Construction (B&C) was contracted by 9Wood, Inc. to perform a sound absorption test. Results obtained are tested values and were secured by using the designated test method(s). The complete test data is included herein. The client provided the test specimen. All measurements were conducted in the HT test chambers at Intertek B&C located in Lake Forest, California.

This report does not constitute certification of this product nor an opinion or endorsement by this laboratory.

For INTERTEK B&C:			
COMPLETED BY:	Leeland S. Hoover	REVIEWED BY:	Bradlay D. Hunt
TITLE:	Technician I	TITLE:	Laboratory Manager
SIGNATURE:		SIGNATURE:	
DATE:	11/06/17	DATE:	11/06/17

This report is for the exclusive use of Intertek's Client and is provided pursuant to the agreement between Intertek and its Client. Intertek's responsibility and liability are limited to the terms and conditions of the agreement. Intertek assumes no liability to any party, other than to the Client in accordance with the agreement, for any loss, expense or damage occasioned by the use of this report. Only the Client is authorized to permit copying or distribution of this report and then only in its entirety. Any use of the Intertek name or one of its marks for the sale or advertisement of the tested material, product or service must first be approved in writing by Intertek. The observations and test results in this report are relevant only to the sample(s) tested. This report by itself does not imply that the material, product, or service is or has ever been under an Intertek certification program.



ACCREDITED[®] Testing Laboratory



Telephone: 949-460-9600 Facsimile: 717-764-4129 www.intertek.com/building

TEST REPORT FOR 9WOOD, INC.

Report No.: H5145.04-303-11 R0

Date: 11/06/17

SECTION 2

SUMMARY OF TEST RESULTS

SERIES/MODEL			1000 Series SKU 1113-6 Cross Piece Wood Grilles					
SAMPLE TYPE		Wood Cei	Wood Ceiling					
MOUNTING T	MOUNTING TYPE		Туре А	Туре А				
DATA FILE	-		ID ABSORPTION COEFFICIENTS AT THE EQUENCIES NRC SAA					SAA
NO.	125	250	500	1000	2000	4000		
H5145.01D	0.15	0.78	0.99	0.82	0.85	0.80	0.85	0.85

SERIES/MODEL			1000 Series SKU 1113-6 Cross Piece Wood Grilles					
SAMPLE TYPE			Wood Ceiling					
MOUNTING TYPE			Type E400	Туре Е400				
DATA FILE	-		ID ABSORPTION COEFFICIENTS AT THE EQUENCIES NRC SAA					SAA
NO.	125	250	500	1000	2000	4000		
H5145.01H	0.78	0.93	0.89	0.98	0.87	0.65	0.90	0.93

SECTION 3

TEST METHOD(S)

The specimens were evaluated in accordance with the following:

ASTM C423-17, Standard Test Method for Sound Absorption and Sound Absorption Coefficients by the Reverberation Room Method

ASTM E795-16, Standard Practices for Mounting Test Specimens During Sound Absorption Tests

SECTION 4

SPECIMEN MOUNTING

For the Type A mounting, the test specimen was placed directly against the floor of the reverberation room with the absorptive side facing the sound field. The perimeter of the specimen was sealed to the floor with plywood and duct tape.

For the Type E-400 mounting, the specimen was placed on the Type E test assembly so that the absorptive face of specimen was suspended 400 mm above the floor of the reverberation room. The perimeter of the specimen was sealed to the test assembly with duct tape. The perimeter of the test assembly was sealed to the floor with duct tape.



Telephone: 949-460-9600 Facsimile: 717-764-4129 www.intertek.com/building

TEST REPORT FOR 9WOOD, INC.

Report No.: H5145.04-303-11 R0 Date: 11/06/17

SECTION 5

EQUIPMENT

The equipment listed below meets the requirements of the test methods stated in Section 3 of this report.

INSTRUMENTATION

INSTRUMENT	MANUFACTURER	MODEL	DESCRIPTION	ASSET #	CAL DATE
Data Acquisition Unit	National Instruments	PXI-4462	Input Card	INT00627	10/16 *
Data Acquisition Card	National Instruments	PXI-4462	Data Acquisition Card	INT00395	10/16
Data Acquisition Card	National Instruments	PXI-4462	Data Acquisition Card	INT00396	10/16
Data Acquisition Card	National Instruments	PXI-4462	Data Acquisition Card	INT00397	10/16
Source Room Microphone	PCB Piezotronics	378B20	Microphone and Preamplifier	INT00239	04/17
Source Room Microphone	PCB Piezotronics	378C20	Microphone and Preamplifier	INT00240	04/17
Source Room Microphone	PCB Piezotronics	378C20	Microphone and Preamplifier	INT00241	04/17
Source Room Microphone	PCB Piezotronics	378C20	Microphone and Preamplifier	INT00242	04/17
Source Room Microphone	PCB piezotronics	378C20	Microphone and Preamplifier	INT00243	04/17
Receive Room Microphone	PBC Piezotronics	378C20	Microphone and Preamplifier	INT00244	04/17
Receive Room Microphone	PCB Piezotronics	378C20	Microphone and Preamplifier	INT00245	04/17
Receive Room Microphone	PCB Piezotronics	378C20	Microphone and Preamplifier	INT00246	04/17
Receive Room Microphone	PCB Piezotronics	378C20	Microphone and Preamplifier	INT00247	04/17
Receive Room Microphone	PCB Piezotronics	378C20	Microphone and Preamplifier	INT00228	04/17
Receive Room Environmental Indicator	Comet	T7510	Receive Room	INT00299	10/17
Source Room Environmental Indicator	Comet	T7510	Source Room	INT00300	10/17
Microphone Calibrator	Norsonic	1251	Pistonphone Calibrator	INT00288	06/17

*- Note: The calibration frequency for this equipment is every two years per the manufacturer's recommendation.

TEST CHAMBER

	VOLUME	DESCRIPTION
RECEIVE ROOM	231 m³	Rotating vane and stationary diffusers
		Temperature and humidity controlled
		Isolation pads under the floor
SOURCE ROOM	196 m³	Stationary diffusers only
		Temperature and humidity controlled

	MAXIMUM SIZE	DESCRIPTION
TL TEST OPENING	4.27 m wide by 3.05 m high	Vibration break between source and receive rooms

N/A-Not Applicable



Telephone: 949-460-9600 Facsimile: 717-764-4129 www.intertek.com/building

TEST REPORT FOR 9WOOD, INC.

Report No.: H5145.04-303-11 R0 Date: 11/06/17

SECTION 6

LIST OF OFFICIAL OBSERVERS

NAME	COMPANY	
Leeland S. Hoover	Intertek B&C	
Ryan R. Lau	Intertek B&C	

SECTION 7

TEST PROCEDURE

The sensitivity of the microphones was checked before measurements were conducted. Empty room sound absorption measurements were conducted before the specimen was installed. Full room sound absorption measurements were conducted after the specimen was installed.

For the empty and full room measurements, ten decay measurements were conducted at each of the five microphone positions. Data was obtained at 1/3 octave band frequencies ranging from 80 to 5000 hertz. The air temperature and relative humidity conditions were monitored and recorded during the measurements.

Intertek B&C will store samples of test specimens for four years.

SECTION 8

TEST CALCULATIONS

The Sound Absorption Coefficient is the full room absorption minus the empty room absorption divided by the area of the sample in m². The Sound Absorption Coefficient is dimensionless.

The Noise Reduction Coefficient (NRC) rating is the arithmetic average of the sound absorption coefficients at 250, 500, 1000 and 2000 hertz. The average is rounded to the nearest multiple of 0.05.

The Sound Absorption Average (SAA) rating is the arithmetic average of the sound absorption coefficients at the frequencies ranging from 200 to 2500 hertz. The average is rounded to the nearest multiple of 0.01.



Telephone: 949-460-9600 Facsimile: 717-764-4129 www.intertek.com/building

TEST REPORT FOR 9WOOD, INC.

Report No.: H5145.04-303-11 R0

Date: 11/06/17

SECTION 9

TEST SPECIMEN DESCRIPTION

Eight 0.30 m by 2.74 m panels were arranged to produce the 2.44 m by 2.74 m (96" by 108") test specimen. The cross piece wood grille consisted of 48 19 mm by 2743 mm wood pieces. Providing an open area of 63%. The total weight of the specimen was 83.57kg.

DESCRIPTION	THICKNESS	WEIGHT
1000 Series SKI 1112 6 Green Disco Wood Crilles	2.75 inches	2.56 lbs/ft ²
1000 Series SKU 1113-6 Cross Piece Wood Grilles	69.85mm	12.5 kg/m ²
2" Fibergless Dust Liner	1.80 inches	0.25 lbs/ft ²
2" Fiberglass Duct Liner	45.8 mm	0.11 kg/m ²

* - Stated per Client/Manufacturer



TEST REPORT FOR 9WOOD, INC.

Report No.: H5145.04-303-11 R0 Date: 11/06/17

SECTION 10

TEST RESULTS

ASTM C423 SOUND ABSORPTION TEST

Telephone: 949-460-9600 Facsimile: 717-764-4129 www.intertek.com/building

TEST DATE	10/11/17			ACCREDITED"				
DATA FILE NO.	H5145.01D	45.01D						
CLIENT	9Wood, Inc.	ood, Inc.						
DESCRIPTION	Series/Model:	ries/Model: 1000 Series SKU 1113-6 Cross Piece Wood Grilles with Fiberglass Duct L						
TECHNICIAN	Leeland S. Hoo	ver						
SPECIMEN AREA	6.69 m²							
MOUNTING TYPE	Type A							
	EMPTY	FULL						
TEMP °C	19.7	9.7 20.3						
RH %	50	47						
B.P. (mb)	1012	1013						

FREQ	EMPTY ROOM	UNCERTAINTY	FULL ROOM	UNCERTAINTY	ABSORPTION	RELATIVE
	ABSORPTION		ABSORPTION		COEFFICIENT	UNCERTAINTY
(Hz)	(m ²)		(m ²)			
80	4.52	0.278	5.08	0.275	0.08	0.059
100	4.42	0.319	5.10	0.316	0.10	0.067
125	4.84	0.160	5.87	0.364	0.15	0.059
160	4.72	0.065	6.47	0.127	0.26	0.021
200	5.77	0.149	9.27	0.116	0.52	0.028
250	6.34	0.079	11.56	0.099	0.78	0.019
315	6.24	0.062	12.42	0.037	0.92	0.011
400	5.31	0.083	11.84	0.012	0.98	0.013
500	4.57	0.045	11.18	0.086	0.99	0.015
630	4.78	0.032	10.96	0.016	0.92	0.005
800	4.77	0.033	10.49	0.016	0.86	0.005
1000	4.74	0.019	10.19	0.021	0.82	0.004
1250	4.73	0.027	10.07	0.019	0.80	0.005
1600	4.88	0.013	10.49	0.016	0.84	0.003
2000	5.55	0.019	11.24	0.161	0.85	0.024
2500	5.70	0.009	11.67	0.081	0.89	0.012
3150	5.76	0.018	11.28	0.011	0.82	0.003
4000	5.93	0.007	11.28	0.008	0.80	0.002
5000	6.36	0.006	10.85	0.007	0.67	0.001

NRC RATING	0.85	(Noise Reduction Coefficient)
SAA RATING	0.85	(Sound Absorption Average)

Notes:

1) The NRC rating is the arithmetic average of the sound absorption coefficients at 250, 500, 1000, and 2000 hertz. The average is rounded to the nearest multiple of 0.05.

2) The SAA rating is the arithmetic average of the sound absorption coefficients at the frequencies ranging from 200 to 2500 hertz. The average is rounded to the nearest multiple of 0.01.





TEST REPORT FOR 9WOOD, INC.

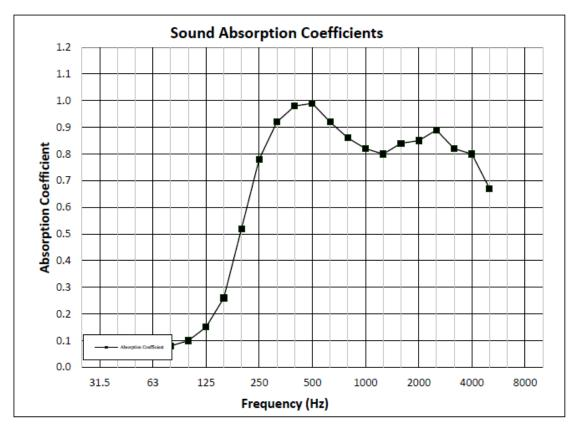
Report No.: H5145.04-303-11 R0 Date: 11/06/17

ASTM C423 SOUND ABSORPTION TEST

25800 Commercentre Drive Lake Forest, California 92630

Telephone: 949-460-9600 Facsimile: 717-764-4129 www.intertek.com/building

				NITE I				
TEST DATE	10/11/17	/17						
DATA FILE NO.	H5145.01D	45.01D						
CLIENT	9Wood, Inc.	ood, Inc.						
DESCRIPTION	Series/Model: :	eries/Model: 1000 Series SKU 1113-6 Cross Piece Wood Grilles with Fiberglass Duct Liner						
TECHNICIAN	Leeland S. Hoo	ver						
SPECIMEN AREA	6.69 m²							
MOUNTING TYPE	Type A							
	EMPTY	FULL						
TEMP °C	19.7	20.3						
RH %	50	47						
B.P. (mb)	1012	1013						





Telephone: 949-460-9600 Facsimile: 717-764-4129 www.intertek.com/building

TEST REPORT FOR 9WOOD, INC.

Report No.: H5145.04-303-11 R0 Date: 11/06/17

ASTM C423 SOUND ABSORPTION TEST

DATA FILE NO. H5145.01H ACCREDITED CLIENT 9Wood, Inc. Iteling DESCRIPTION Series/Model: 1000 Series SKU 1113-6 Cross Piece Wood Grilles with Fiberglass Duct Liner TECHNICIAN Leeland S. Hoover SPECIMEN AREA 6.69 m ² MOUNTING TYPE Type E400 EMPTY FULL						
DATA FILE NO. H5145.01H Tetting CLIENT 9Wood, Inc. Iteting DESCRIPTION Series/Model: 1000 Series SKU 1113-6 Cross Piece Wood Grilles with Fiberglass Duct Liner TECHNICIAN Leeland S. Hoover SPECIMEN AREA 6.69 m ² MOUNTING TYPE Type E400 TEMP °C 19.7 RH % 50	TEST DATE	10/11/17			ACCREDITED	
CLIENT Swood, Inc. DESCRIPTION Series/Model: 1000 Series SKU 1113-6 Cross Piece Wood Grilles with Fiberglass Duct Liner TECHNICIAN Leeland S. Hoover SPECIMEN AREA 6.69 m² MOUNTING TYPE Type E400 EMPTY FULL TEMP °C 19.7 21.2 RH % 50	DATA FILE NO.	H5145.01H				
TECHNICIAN Leeland S. Hoover SPECIMEN AREA 6.69 m² MOUNTING TYPE Type E400 EMPTY FULL TEMP °C 19.7 RH % 50	CLIENT	9Wood, Inc.	9Wood, Inc.			
SPECIMEN AREA 6.69 m ² MOUNTING TYPE Type E400 EMPTY FULL TEMP °C 19.7 21.2 RH % 50 53	DESCRIPTION	Series/Model: 1	Series/Model: 1000 Series SKU 1113-6 Cross Piece Wood Grilles with Fiberglass Duct Liner			
MOUNTING TYPE Type E400 EMPTY FULL TEMP °C 19.7 21.2 RH % 50 53	TECHNICIAN	Leeland S. Hoo	Leeland S. Hoover			
EMPTY FULL TEMP °C 19.7 21.2 RH % 50 53	SPECIMEN AREA	6.69 m²				
TEMP °C 19.7 21.2 RH % 50 53	MOUNTING TYPE	Type E400				
RH % 50 53		EMPTY	FULL			
	TEMP °C	19.7	21.2			
B.P. (mb) 1012 1011	RH %	50	53			
	B.P. (mb)	1012	1011			

FREQ	EMPTY ROOM ABSORPTION	UNCERTAINTY	FULL ROOM ABSORPTION	UNCERTAINTY	ABSORPTION COEFFICIENT	RELATIVE
(Hz)	(m ²)		(m ²)		COEFFICIENT	UNCERTAINTY
80	4.52	0.278	7.04	0.304	0.38	0.062
100	4.42	0.319	8.05	0.212	0.54	0.057
125	4.84	0.160	10.08	0.253	0.78	0.045
160	4.72	0.065	10.22	0.126	0.82	0.021
200	5.77	0.149	12.04	0.060	0.94	0.024
250	6.34	0.079	12.56	0.065	0.93	0.015
315	6.24	0.062	12.40	0.037	0.92	0.011
400	5.31	0.083	11.60	0.048	0.94	0.014
500	4.57	0.045	10.52	0.137	0.89	0.022
630	4.78	0.032	10.97	0.025	0.93	0.006
800	4.77	0.033	11.20	0.035	0.96	0.007
1000	4.74	0.019	11.26	0.033	0.98	0.006
1250	4.73	0.027	10.99	0.025	0.94	0.005
1600	4.88	0.013	11.13	0.013	0.93	0.003
2000	5.55	0.019	11.36	0.088	0.87	0.013
2500	5.70	0.009	11.58	0.066	0.88	0.010
3150	5.76	0.018	10.93	0.009	0.77	0.003
4000	5.93	0.007	10.28	0.003	0.65	0.001
5000	6.36	0.006	9.27	0.011	0.43	0.002

NRC RATING	0.90	(Noise Reduction Coefficient)
SAA RATING	0.93	(Sound Absorption Average)

Notes:

1) The NRC rating is the arithmetic average of the sound absorption coefficients at 250, 500, 1000, and 2000 hertz. The average is rounded to the nearest multiple of 0.05.

2) The SAA rating is the arithmetic average of the sound absorption coefficients at the frequencies ranging from 200 to 2500 hertz. The average is rounded to the nearest multiple of 0.01.



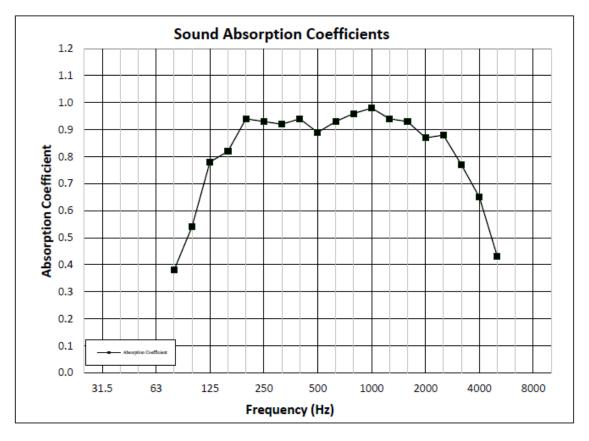
Report No.: H5145.04-303-11 R0 Date: 11/06/17

ASTM C423 SOUND ABSORPTION TEST

25800 Commercentre Drive Lake Forest, California 92630

Telephone: 949-460-9600 Facsimile: 717-764-4129 www.intertek.com/building

TEST DATE	10/11/17			ACCREDITED
DATA FILE NO.	H5145.01H			Testing
CLIENT	9Wood, Inc.			Laboratory
DESCRIPTION	Series/Model: 1000 Series SKU 1113-6 Cross Piece Wood Grilles with Fiberglass Duct Liner			
TECHNICIAN	Leeland S. Hoover			
SPECIMEN AREA	6.69 m ²			
MOUNTING TYPE	Type E400			
	EMPTY	FULL		
TEMP °C	19.7	21.2		
RH %	50	53		
B.P. (mb)	1012	1011		





Lake Forest, California 92630

Telephone: 949-460-9600 Facsimile: 717-764-4129 www.intertek.com/building

25800 Commercentre Drive

TEST REPORT FOR 9WOOD, INC.

Report No.: H5145.04-303-11 R0 Date: 11/06/17

SECTION 11

PHOTOGRAPHS



View of Test Specimen (Type A Mount)



View of Test Specimen (Type E400 Mount)



Telephone: 949-460-9600 Facsimile: 717-764-4129 www.intertek.com/building

TEST REPORT FOR 9WOOD, INC.

Report No.: H5145.04-303-11 R0

Date: 11/06/17

SECTION 12

REVISION LOG

REVISION #	DATE	PAGES	REVISION
0	11/06/17	N/A	Original Report Issue